**SPINSO** 



# salestracker free sales CRM





# **Index**



## 🚣 Installation Guide

1.	Index	pg 2
2.	Download & Install	pg 3
3.	Login	pg 6

2

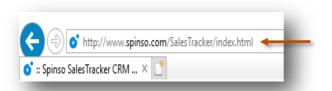
## **Download & Install**

Installing SalesTracker Lite is quiet easy. A simple setup wizard will guide you through the entire installation process. Follow these step by step instructions to help you install SalesTracker Lite on your computer.



#### **Prerequisite**

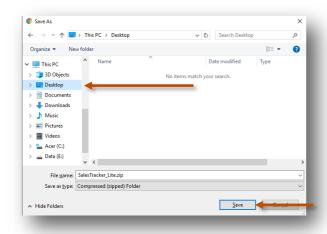
Operating system Windows Xp, Windows 7, 8, 8.1 or Windows 10 For windows Xp - Dot net 2.0 free runtime from Microsoft is available on our website



1

Download installer from our website

http://www.spinso.com/SalesTracker/ downloads/SalesTracker\_Lite.zip



2

Select **Desktop** to save on our desktop

Click on Save



3

Extract Zip file
Right Click on zip file & Click Extract All



4

**SalesTracker\_Lite** folder will be created on desktop.

Open the folder SalesTracker\_Lite



You would see the following files Run **Setup.exe** to install



Note : Incase you are prompted for unknown publisher error Click on More Info

Click on Run anyway to continue



#### Note

We **do not** recommend you to run Setup.exe directly from SalesTracker\_Lite.zip file Please unzip the SalesTracker\_Lite.zip file and run the setup from extracted folder



6 Click on **Next** button



Click on **Next** button

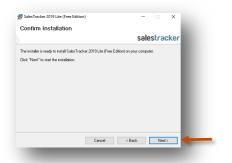


Select I Agree
Click on Next button



If you wish to change the installation path, Click on "**Browse**" and select the path for installation We would recommend default path

Click on **Next** button



10

Click on **Next** button



11

Click on **Close** button

## 3

## Login



After you install SalesTracker you can click on the SalesTracker icon on your desktop to launch the application

You can also launch the application from **Start - Program Files - Spinso - SalesTracker** 



In trial mode SalesTracker login screen would Open with default login name and password

### **Default login details** Login Name : admin Password : demo



#### Please note

You can change the password in **Master- Employee (user)** Screen Once you change the password Login screen will not load default login and password



## more free products



ServiceDesk lite free service CRM



TimeTracker lite free timesheet

SPINSO.com