**SPINSO** 



servicedesk

free service CRM



**Installation Guide** 

Step by step guide for download and installation.



## **Index**



# 🚣 Installation Guide

1.	Index	pg 2
2.	Download & Install	pg 3
3.	Login	pg 6





2

### **Download & Install**

Installing ServiceDesk Lite is quiet easy. A simple setup wizard will guide you through the entire installation process. Follow these step by step instructions to help you install ServiceDesk Lite on your computer.



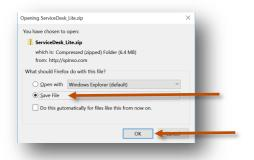
#### **Prerequisite**

Operating system Windows Xp, Windows 7, 8, 8.1 or Windows 10 For windows Xp - Dot net 2.0 free runtime from Microsoft is available on our website



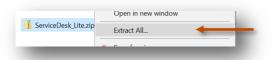
Download installer from our website

http://spinso.com/ServiceDesk/downloads/ ServiceDesk\_Lite.zip

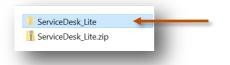


Select **Save File** to save on our desktop

Click on Ok



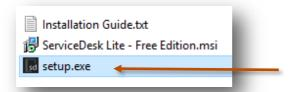
3 Extract Zip file Right Click on zip file & Click Extract All



ServiceDesk\_Lite folder will be created on desktop.

Open the folder **ServiceDesk\_Lite** 





You would see the following files Run **Setup.exe** to install



Note : Incase you are prompted for unknown publisher error Click on More Info

Click on Run anyway to continue

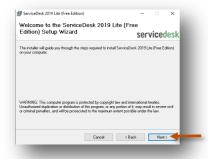


#### Note

We **do not** recommend you to run Setup.exe directly from ServiceDesk\_Lite.zip file Please unzip the ServiceDesk\_Lite.zip file and run the setup from extracted folder



6 Click on **Next** button



Click on **Next** button



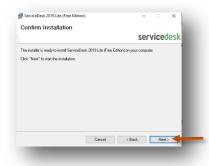
Select I Agree
Click on Next button





If you wish to change the installation path, Click on "**Browse**" and select the path for installation We would recommend default path

Click on **Next** button



1 Click

Click on **Next** button



Click on **Close** button



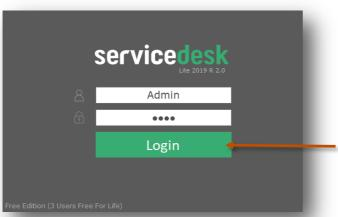
3

### Login



After you install ServiceDesk you can click on the ServiceDesk icon on your desktop to launch the application

You can also launch the application from **Start - Program Files - Spinso - ServiceDesk** 



In trial mode ServiceDesk login screen would Open with default login name and password

#### **Default login details** Login Name : admin Password : demo



#### Please note

You can change the password in **Master- Employee (user)** Screen Once you change the password Login screen will not load default login and password







## more free products



SalesTracker lite free sales CRM



TimeTracker lite free timesheet

SPINSO.com